MB Quart 2-Way Speakers (Rear)

The rear speaker installation was fairly straightforward too. For the rears I bought a pair of 6.5" MB-Quart Discus line 2-Way speakers (80W RMS each). I did not use any kind of adaptors since the speakers would drop on the existing OEM speaker mounts. I placed a rubber ring beneath the speakers to make it sit better.

First the grills are removed. Just use a flathead screwdriver to pry the grill.



I cut this mount to use it as a spacer for the new speakers:


© Paris Argyrides




Here's the rear shelf without any speakers




I had to cut the lining a bit on some parts to fit the new larger speaker:





New Speaker





Securing the speakers (not shown):

- Place rubber ring on the speaker mounts
 Place speaker on top of the rubber ring
- 3. Place spacers on the 3 OEM mounting positions, so that the mounting is almost the same height as the speaker frame
- 4. Use screws with a washer this time to screw the speakers in place. The screw will go into the OEM hole and the washer will press the speaker in place.

 5. Reinstall OEM grill